Public Health February 2012

This document provides key results for Public Health Departments in Florida. Data are from the Florida Center for Nursing's 2011 Nurse Employer Survey, conducted from July through September 2011. 46 of the 67 public health departments (68.7%) responded. Follow this link to access the full report: Demand for Nurses in Florida: The 2011 Survey of Florida's Nurse Employers.

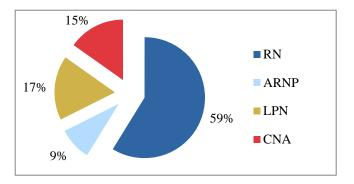
Nurse Type	% permanent full-time	% permanent part-time	% per diem/agency
RNs	86.4%	11.3%	2.3%
ARNPs	68.3%	25.1%	6.6%
LPNs	76.8%	18.1%	5.0%
CNAs	97.0%	2.3%	0.8%

Employee Status as of June 30, 2011

Center for Nursing

Florida

Nursing Staff Mix by Category



Most public health department nurses work full-time, although 25% of ARNPs work part-time. The nursing staff mix is approximately 59% RNs, 9% ARNPs, 17% LPNs, and 15% CNAs.

Total Separations Reported by Public Health Responders (7/1/2010 – 6/30/2011)

Nurse Type	# Separations Reported	
RNs	177	
ARNPs	28	
LPNs	90	
CNAs	46	

Facility Level Turnover Rates as Reported by Public Health Departments (7/1/2010 – 6/30/2011)

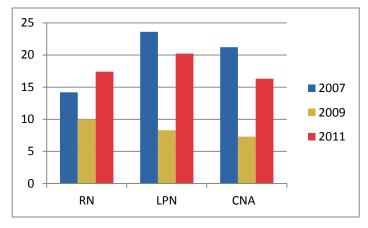
Туре	Average Turnover Rate	50 th Percentile (Median) Turnover Rate
RNs	17.4%	15.6%
ARNPs	19.9%	0%
LPNs	20.2%	0%
CNAs	16.3%	0%

Note: The higher average rates indicate the presence of outliers that skew the average higher. A zero percent median indicates that at least half of facilities had a zero percent turnover rate.

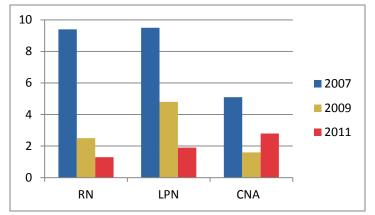
Public health departments responding to the survey reported 177 RN separations from July 2010 through June 2011. The average public health department turnover rate was 20% or less for all types of nurses.



Trend in Average Turnover Rates, 2007 to 2011

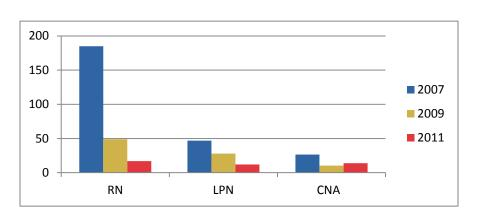


Public Health Full-Time Equivalent Vacancy Rates, 2007 to 2011



Average turnover rates for all types of nurses employed in public health departments have increased from 2009 to 2011. Vacancy rates have decreased from 2007 to 2011 for LPNs and RNs, but increased in 2011 for CNAs.

Trends in Estimated Number of Vacancies in Public Health Departments Statewide, 2007 to 2011



Combined Vacancies (as of June 30, 2011) and Projected Growth in Public Health Statewide (through 2012)

RNLPNCNAEstimated Vacancies (2011)171214Estimated Growth (2012)31812Combined Total482026

The estimated number of vacancies for nurses in public health departments has decreased since 2007. In 2011, the estimated number of vacancies is fewer than 20 for each type of nurse.

The estimated 2012 growth for nurses in public health departments remains low. Statewide budget cuts have limited the ability to hire public health nurses.